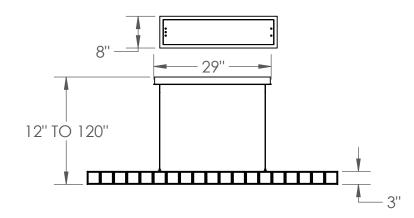
# HAMMERTON SIGNATURE

# CUBIC PLA2193-05

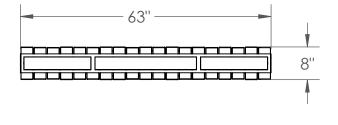




Electrical: Integrated LED Electrical Type: LED Wattage: 46 Voltage: 120 Source Lumens: 5187 Down Light: N/A Dimming: TRIAC CCT: 3000K CRI: 90 Mounting: Building Structure Weight: 185 Ibs. Suspension: Cable UL Location: Dry Slope: Flat Mount Only

#### REVISION A 3/7/23

© Copyright 2022. All rights in design, detail or invention of this drawing are reserved as the property of Hammerton. Any imitation or adaptation without written consent is strictly prohibited



All dimentions are shown in inches unless otherwise stated Mounting Note: Fixtures weighing over 50 LBS. Must mount to building structure


### Glass Options



### <sub>Clear</sub> Wood Options

White Oak Dark Walnut

Charcoal



Metallic Finishes

HAMMERTON.COM INFO@HAMMERTON.COM (801)973-8095 217 WRIGHT BROTHERS DR. SALT LAKE CITY, UT. 84116

Translucent Finishes Dry locations only and 10+ miles from coast

Black Nickel (BN) Gun Metal (GM) Heritage Brass (HB) Oil Rubbed Bronze (RB)

Satin Nickel (SN) Vintage Gold (VG)

Brushed Textur